# **SIEMENS**

Data sheet 3RT2036-1AB00

CONTACTOR,AC3:22KW/400V, 1NO+1NC, 24V AC 50HZ, 3-POLE, SIZE S2, SCREW TERMINAL



Figure similar

product brandname	SIRIUS
Product designation	Power contactor
Product type designation	3RT2

General technical data	
Size of contactor	S2
Product extension	
<ul> <li>function module for communication</li> </ul>	No
<ul> <li>Auxiliary switch</li> </ul>	Yes
Insulation voltage	
• rated value	690 V
Degree of pollution	3
Surge voltage resistance rated value	6 kV
maximum permissible voltage for safe isolation	
<ul> <li>between coil and main contacts acc. to EN</li> </ul>	400 V
60947-1	
Protection class IP	
• on the front	IP20

IP00
11.8g / 5 ms, 7.4g / 10 ms
18.5g / 5 ms, 11.6g / 10 ms
10 000 000
5 000 000
10 000 000
-25 +60 °C
-55 +80 °C
3
3
690 V
70 A
70 A
60 A
51 A
51 A
50 A
24 A
16 mm²
25 mm²
24 A
20 A

• at 1 current path at DC-1	
— at 24 V rated value	55 A
— at 110 V rated value	4.5 A
— at 220 V rated value	1 A
— at 440 V rated value	0.4 A
— at 600 V rated value	0.25 A
• with 2 current paths in series at DC-1	
— at 24 V rated value	55 A
— at 110 V rated value	45 A
— at 220 V rated value	5 A
— at 440 V rated value	1 A
— at 600 V rated value	0.8 A
<ul> <li>with 3 current paths in series at DC-1</li> </ul>	
— at 24 V rated value	55 A
— at 110 V rated value	55 A
— at 220 V rated value	45 A
— at 440 V rated value	2.9 A
— at 600 V rated value	1.4 A
Operating current	
• at 1 current path at DC-3 at DC-5	
— at 24 V rated value	35 A
— at 110 V rated value	2.5 A
— at 220 V rated value	1 A
— at 440 V rated value	0.1 A
— at 600 V rated value	0.06 A
• with 2 current paths in series at DC-3 at DC-5	
— at 24 V rated value	55 A
— at 110 V rated value	25 A
— at 220 V rated value	5 A
— at 440 V rated value	0.27 A
— at 600 V rated value	0.16 A
<ul> <li>with 3 current paths in series at DC-3 at DC-5</li> </ul>	
— at 24 V rated value	55 A
— at 110 V rated value	55 A
— at 220 V rated value	25 A
— at 440 V rated value	0.6 A
— at 600 V rated value	0.35 A
Operating power	
● at AC-1	
— at 230 V rated value	26 kW
— at 230 V at 60 °C rated value	23 kW

— at 400 V rated value	46 kW
— at 400 V at 60 °C rated value	39 kW
— at 690 V rated value	79 kW
— at 690 V at 60 °C rated value	68 kW
• at AC-2 at 400 V rated value	22 kW
• at AC-3	
— at 230 V rated value	15 kW
— at 400 V rated value	22 kW
— at 500 V rated value	30 kW
— at 690 V rated value	22 kW
Operating power for approx. 200000 operating cycles	
at AC-4	
• at 400 V rated value	12.6 kW
• at 690 V rated value	18.2 kW
Thermal short-time current limited to 10 s	420 A
Power loss [W] at AC-3 at 400 V for rated value of	4 W
the operating current per conductor	
No-load switching frequency	
• at AC	5 000 1/h
Operating frequency	4.000.44
• at AC-1 maximum	1 000 1/h
at AC-2 maximum	600 1/h
at AC-3 maximum	800 1/h
• at AC-4 maximum	250 1/h
Control circuit/ Control	
Type of voltage of the control supply voltage	AC
Control supply voltage at AC	
• at 50 Hz rated value	24 V
Operating range factor control supply voltage rated	
value of magnet coil at AC	
• at 50 Hz	0.8 1.1
Apparent pick-up power of magnet coil at AC	
● at 50 Hz	190 V·A
Apparent holding power of magnet coil at AC	
● at 50 Hz	16 V·A
Closing delay	
• at AC	10 80 ms
Opening delay	4040
• at AC	10 18 ms

Auxil	iarv	cir	or rit
Auxii	llal y	UII	Jull

Arcing time

Number of NC contacts

10 ... 20 ms

• for auxiliary contacts	
— instantaneous contact	1
Number of NO contacts	
for auxiliary contacts	
— instantaneous contact	1
Operating current at AC-12 maximum	10 A
Operating current at AC-15	
• at 230 V rated value	10 A
• at 400 V rated value	3 A
• at 500 V rated value	2 A
• at 690 V rated value	1 A
Operating current at DC-12	
• at 24 V rated value	10 A
• at 48 V rated value	6 A
• at 60 V rated value	6 A
• at 110 V rated value	3 A
• at 125 V rated value	2 A
• at 220 V rated value	1 A
• at 600 V rated value	0.15 A
Operating current at DC-13	
• at 24 V rated value	10 A
• at 48 V rated value	2 A
• at 60 V rated value	2 A
• at 110 V rated value	1 A
• at 125 V rated value	0.9 A
• at 220 V rated value	0.3 A
• at 600 V rated value	0.1 A
Contact reliability of auxiliary contacts	1 faulty switching per 100 million (17 V, 1 mA)
UL/CSA ratings	
Full-load current (FLA) for three-phase AC motor	
• at 480 V rated value	52 A
• at 600 V rated value	52 A
Yielded mechanical performance [hp]	
• for single-phase AC motor	
— at 110/120 V rated value	3 hp
— at 230 V rated value	10 hp
• for three-phase AC motor	
— at 200/208 V rated value	15 hp
— at 220/230 V rated value	15 hp
— at 460/480 V rated value	40 hp
— at 575/600 V rated value	50 hp

### Short-circuit protection

### Design of the fuse link

- for short-circuit protection of the main circuit
  - with type of coordination 1 required
  - with type of assignment 2 required
- for short-circuit protection of the auxiliary switch required

gG NH 3NA, DIAZED 5SB, NEOZED 5SE: 160 A gG NH 3NA, DIAZED 5SB, NEOZED 5SE: 80 A

fuse gG: 10 A

Mounting position	+/-180° rotation possible on vertical mounting surface; can be
	tilted forward and backward by +/- 22.5° on vertical mounting
	surface
Mounting type	screw and snap-on mounting onto 35 mm standard mounting rail
	according to DIN EN 60715
<ul> <li>Side-by-side mounting</li> </ul>	Yes
Height	114 mm
Width	55 mm
Depth	130 mm
Required spacing	
<ul><li>with side-by-side mounting</li></ul>	
— forwards	0 mm
— Backwards	0 mm
— upwards	0 mm
— downwards	0 mm
— at the side	0 mm
• for grounded parts	
— forwards	10 mm
— Backwards	0 mm
— upwards	50 mm
— at the side	6 mm
— downwards	50 mm
• for live parts	
— forwards	10 mm
— Backwards	0 mm
— upwards	50 mm
— downwards	50 mm
— at the side	6 mm

### Connections/Terminals

#### Type of electrical connection

- for main current circuit
- for auxiliary and control current circuit

screw-type terminals

screw-type terminals

Type of connectable conductor cross-sections	
• for main contacts	
<ul> <li>single or multi-stranded</li> </ul>	2x (1 35 mm²), 1x (1 50 mm²)
— finely stranded with core end processing	2x (1 25 mm²), 1x (1 35 mm²)
<ul> <li>at AWG conductors for main contacts</li> </ul>	2x (18 2), 1x (18 1)
Type of connectable conductor cross-sections	
<ul> <li>for auxiliary contacts</li> </ul>	
<ul> <li>single or multi-stranded</li> </ul>	2x (0,5 1,5 mm²), 2x (0,75 2,5 mm²)
<ul> <li>finely stranded with core end processing</li> </ul>	2x (0.5 1.5 mm²), 2x (0.75 2.5 mm²)
<ul> <li>at AWG conductors for auxiliary contacts</li> </ul>	2x (20 16), 2x (18 14)

Safety related data	
B10 value	
<ul> <li>with high demand rate acc. to SN 31920</li> </ul>	1 000 000
Proportion of dangerous failures	
<ul> <li>with low demand rate acc. to SN 31920</li> </ul>	40 %
<ul> <li>with high demand rate acc. to SN 31920</li> </ul>	73 %
Product function	
<ul> <li>Mirror contact acc. to IEC 60947-4-1</li> </ul>	Yes
<ul><li>positively driven operation acc. to IEC 60947-5-</li></ul>	No
T1 value for proof test interval or service life acc. to IEC 61508	20 y
Protection against electrical shock	finger-safe when touched vertically from front acc. to IEC 60529

## Certificates/approvals

#### **General Product Approval**

Functional Safety/Safety of Machinery Declaration of Conformity









Baumusterprüfbesc heinigung



#### **Test Certificates**

#### **Shipping Approval**

Typprüfbescheinigu ng/Werkszeugnis

<u>spezielle</u> <u>Prüfbescheinigunge</u> n

7







GL



LRS

## **Shipping Approval**







Bestätigungen

other

Umweltbestätigung

#### Further information

Information- and Downloadcenter (Catalogs, Brochures,...)

http://www.siemens.com/industrial-controls/catalogs

Industry Mall (Online ordering system)

https://mall.industry.siemens.com/mall/en/en/Catalog/product?mlfb=3RT2036-1AB00

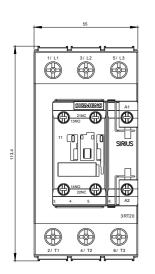
Cax online generator

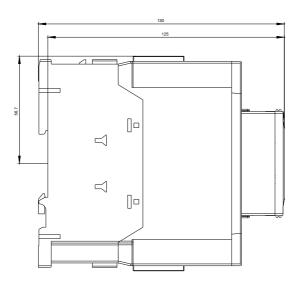
http://support.automation.siemens.com/WW/CAXorder/default.aspx?lang=en&mlfb=3RT2036-1AB00

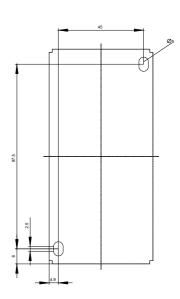
Service&Support (Manuals, Certificates, Characteristics, FAQs,...)

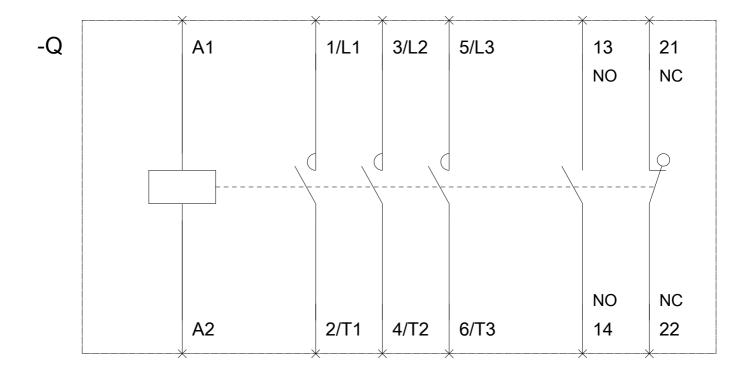
https://support.industry.siemens.com/cs/ww/en/ps/3RT2036-1AB00

Image database (product images, 2D dimension drawings, 3D models, device circuit diagrams, EPLAN macros, ...) http://www.automation.siemens.com/bilddb/cax\_de.aspx?mlfb=3RT2036-1AB00&lang=en









**last modified:** 06/12/2017